

Slc17a6-IRES-Cre

Nomenclature C57BL/6Smoc-*Slc17a6*^{em1(IRES-iCre)Smoc}

Cat. NO. NM-KI-200087

Strain State Sperm cryopreservation

Gene Summary

Gene Symbol Slc17a6	Synonyms	DNPI; VGLUT2; 2900073D12Rik
	NCBI ID	140919
	MGI ID	<u>2156052</u>
	Ensembl ID	ENSMUSG00000030500
	Human Ortholog	SLC17A6

Model Description

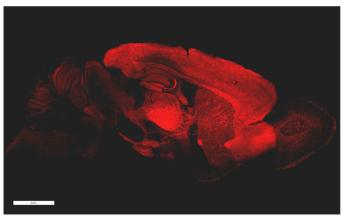
A IRES-iCre expression cassette was knocked into the Slc17a6 gene stop codon site.

Research Application: Cre recombinase tool; The glutamate transporter 2 gene (Vglut2/Slc17a6) is expressed in multiple brain regions. When crossed with a strain carrying a gene flanked by loxP sites, the flanked gene will be removed in cells expressing cre.

*Literature published using this strain should indicate: Slc17a6-IRES-Cre mice (Cat. NO. NM-KI-200087) were purchased from Shanghai Model Organisms Center, Inc..

Validation Data

tdTomato



Merge

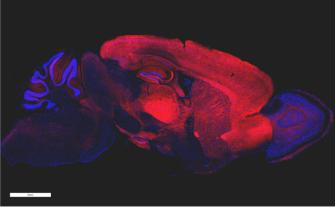




Fig. 1 Cre-mediated recombination in the brain of Slc17a6^{Cre/+}; Rosa26^{tdTomato/+} mouse. TdTomato(red) expression can be detected in the cortex, hippocampus and thalamus derived from Slc17a6^{Cre/+}; Rosa26^{tdTomato/+} mouse.

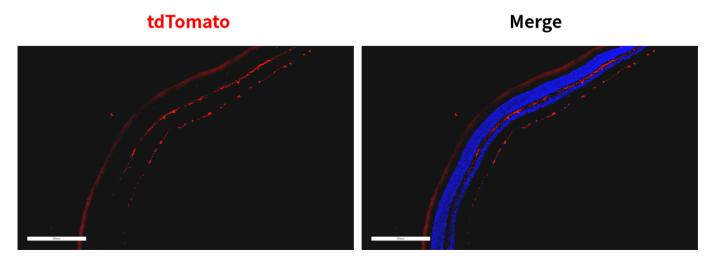


Fig. 2 Cre-mediated recombination in the retina of Slc17a6^{Cre/+}; Rosa26^{tdTomato/+} mouse. TdTomato(red) expression can be detected in the retinal ganglion cell layer derived from Slc17a6^{Cre/+}; Rosa26^{tdTomato/+} mouse.



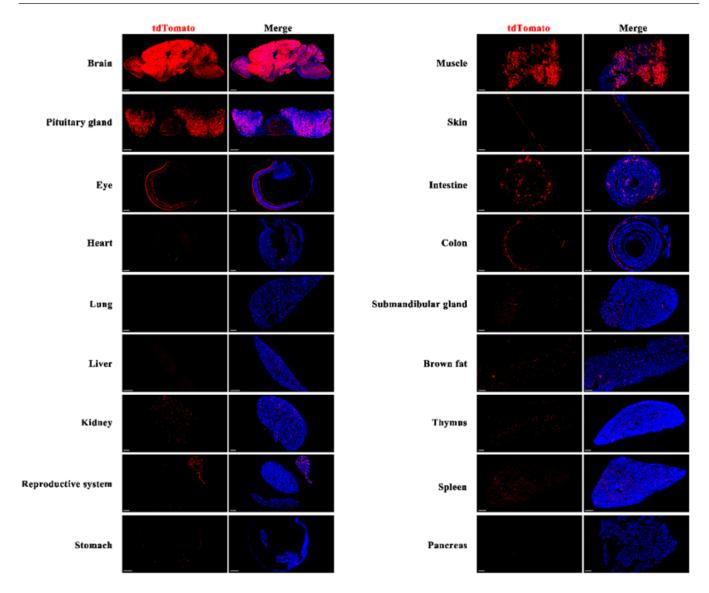


Fig. 3 Detection of tdTomato(red) in various tissues of Slc17a6^{cre/+}; Rosa26^{tdTomato/+} mice. Cre mediated recombination can be detected in the cortex, hippocampus, striatum and thalamus. TdTomato can also be detected in individual cells of the retinal ganglion cell layer and extranet layer, pituitary gland, heart, kidney, testis, epididymis, brown fat, thymus, spleen, stomach, skeletal muscle, intestine, colon, salivary gland and pancreas islet. Tdtomato expression can not be observed in the lung, liver or skin. (For more detailed information please contact our technical advisor.)

Publications

Ameliorating parkinsonian motor dysfunction by targeting histamine receptors in entopeduncular nucleus-thalamus circuitry



References: PNAS